

# Floristic composition and community structure of epiphytic angiosperms in a terra firme forest in central Amazonia

Mariana Victória Irume<sup>2,4</sup>, Maria de Lourdes da Costa Soares Morais<sup>3</sup>, Charles Eugene Zartman<sup>3</sup> and Iêda Leão do Amaral<sup>3</sup>

Submitted: 12 July, 2012. Accepted: 10 February, 2013

#### ABSTRACT

This survey aimed to describe the floristic composition and structure of the epiphytic community occurring in a terra firme forest in the city of Coari, Brazil, in the Amazon region. Data collection was performed with a 1.5 ha plot method, with which upland, slope and lowland habitats were sampled. All angiosperm epiphytes and their host plants (diameter at breast height  $\geq$  10 cm) were sampled. We recorded 3.528 individuals in 13 families, 48 genera and 164 species. Araceae was the most prevalent family with regard to the importance value and stood out in all related parameters, followed by Bromeliaceae, Cyclanthaceae and Orchidaceae. The species with the highest epiphytic importance values were *Guzmania lingulata* (L.) Mez. and *Philodendron linnaei* Kunth. The predominant life form was hemiepiphytic. Estimated floristic diversity was 3.2 (H'). The studied epiphytic community was distributed among 727 host plants belonging to 40 families, 123 genera and 324 species. One individual of *Guarea convergens* T.D. Penn. was the host with the highest richness and abundance of epiphytes. Stems/trunks of host plants were the most colonized segments, and the most favorable habitat for epiphytism was the lowlands, where 84.1% of species and 48.2% of epiphytic specimens were observed.

Key words: Amazon rainforest, epiphytic groups, composition, diversity, distribution

### Introduction

As support for their development, vascular epiphytes use other plants (phorophytes), where they spend their entire life cycle (typical epiphytes) or at least part of it (hemiepiphytes). Although the majority of vascular epiphytes are herbaceous, some hemiepiphytic species are woody. Epiphytes play a key role in the processes and maintenance of ecosystems, where they exert great influence on the cycling of water and nutrients within the forest due to their ability to produce suspended biomass (Benzing 1990). The retained water and organic matter are important resources for different organisms that inhabit the forest canopy (Odum & Pigeon 1970; Nadkarni 2000; Richards 1996). In addition, many species belonging to this group of plants have economic importance, be it for medical, dietary or ornamental use (Nadkarni 1992; Soares 2008).

In tropical and subtropical forests, vascular epiphytes represent an essential component (Benzing 1990; Richards 1996), and are usually very abundant and diverse (Nieder *et al.* 1999; 2000; Kelly *et al.* 1994; Barthlott *et al.* 2001; Burns & Dawson, 2005; Kersten 2010). There are approximately 29,000 epiphytic species distributed between 876 genera and 84 families, that is, approximately 10% of all vascular plants ever described (Gentry & Dodson 1987a, 1987b; Benzing 1990).

Despite the high epiphytic richness and complexity of this life form in ecosystems, the accumulated knowledge about the flora, ecology and distribution of epiphyte communities is still unsatisfactory given its importance. This has probably occurred due to methodological difficulties in sampling, the difficulty of accessing the forest canopy, the large size of the trees, difficulties in plant herborization (such as size, existence of spiny structures, myrmecophytic plants and the presence of invertebrates or poisonous animals), among other factors.

We performed approximately 120 floristic inventories with epiphytes in the Neotropics, including sampling areas of 1-1000 ha (Kuper *et al.* 2004). In Brazil, few studies have been performed involving vascular epiphytes—neither floristic reviews nor quantitative studies in different forest formations—and most of the work has been concentrated in the South and Southeast of Brazil (Waechter 1998; Gonçalves & Waechter 2003; Alves *et al.* 2008; Buzzato *et al.* 2008;

<sup>&</sup>lt;sup>1</sup> Based on the Master's dissertation of the first Author

<sup>&</sup>lt;sup>2</sup> Instituto Nacional de Pesquisas da Amazônia, Programa de Pós-Graduação em Botânica, Manaus, AM, Brazil

<sup>&</sup>lt;sup>3</sup> Instituto Nacional de Pesquisas da Amazônia, Manaus, AM, Brazil

<sup>&</sup>lt;sup>4</sup> Author for correspondence: marianairume@hotmail.com

Kersten *et al.* 2009a,b; Neto *et al.* 2009; Reis & Fontoura 2009; Geraldino *et al.* 2010; Kersten 2010; Blum *et al.* 2011; Pontes & Alves 2011). In the Amazon biome lack of information is even greater, although in the extra-Brazilian Amazon stand out studies by Baslev *et al.* (1998), Engwald *et al.* (2000), Nieder *et al.* (2000), Nieder *et al.* (2000), Schmit-Neuerburg (2002), Vasco (2002), Arévalo & Betáncur (2004), Kreft *et al.* (2004) and Benavides *et al.* (2005; 2006). In the Brazilian Amazon we can cite studies by Silva *et al.* (1995), Ribeiro *et al.* (1999), Sousa & Wanderley (2007), Pos & Sleegers (2010), Medeiros & Jardim (2011) and Quaresma & Jardim (2012).

Given the above, the objective of this study was to describe the floristic composition and community structure of epiphytes occurring in a terra firme forest in Central Amazonia in order to evaluate the diversity of species there and contribute to the body of knowledge on this group of plants in support of future management and conservation projects.

# Materials and methods

The study was conducted at the *Base Operacional Geólogo Pedro de Moura* (BOGPM, Pedro de Moura Base of Geological Operations), installed by the semi-public energy company Petrobras (Brazilian Petroleum) in the city of Coari, in the state of Amazonas, Brazil, 653 km from the city of Manaus (Fig. 1), located in the Urucu River basin (4°51'18"-4°52'16"S; 65°17'58"-65°20'01"W), an area with an average elevation of 60-70 m and a surface area of approximately 514.000 ha (PETROBRAS 1989).

The climate of the study area, according to the Köppen classification system, is type Af (humid year-round), corresponding to a tropical rainforest climate. The variation in temperature is small between the months of the year, ranging from 25.2°C to 26.2°C. The average annual rainfall is 2.300 mm and the average relative air humidity is 85%. The Urucu River basin has a very typical seasonal cycle of rainfall distribution, alternating between a rainy season from December to May and a drier season from June to November, with the rainy season representing 66.1% of total annual precipitation.

The BOGPM is located within the Central Amazonia physiographic region and its dominant physiognomic formation is the rainforest lowland (Veloso 1992). The vegetation is mostly characteristic of terra firme forests, with a closed canopy at heights from 25 to 35 m, where emergent trees can reach heights of 45 m. The soil consists of "Solimões formation" sediments. Most has a loamy texture, presenting an undulating pattern (Ribeiro *et al.* 2008). In terra firme forests, several types of environments occur, such as plateaus (terraces with flat topography and well-drained loamy soils), hillsides (steep slopes with accentuated drainage) and floodplains (periodically flooded areas along streams with sandy soil) (Ribeiro *et al.* 2008).

For data collection, a method was used in which a total

area of 1.5 ha was divided into plots. The plots were placed along 50 km of the BOGPM road. In each of the three environments (plateau, hillside and floodplain) eight plots of  $25 \times 25$  m were defined, totaling 24 plots arranged at random distances from one another. The locations for the plots were selected for the ease of access they offered to the respective environments. In each plot, we recorded all trees with a diameter at breast height  $\geq 10$  cm hosting vascular epiphytes of the angiosperm group. We recorded all epiphytic individuals on phorophytes without distinguishing between youth and adults. Seedlings smaller than 5 cm were not sampled due to the difficulty of taxonomic identification.

All epiphytic specimens and their respective phorophytes were numbered and collected, being in either the fertile or sterile stage, for taxonomic identification. The collection and documentation were done through a combination of climbing the host tree and visual observation at a distance with the aid of binoculars. The specimens were deposited at the Herbarium in accordance with the usual procedures in floristic surveys (Vaz *et al.* 1992). The sterile material collected was filed as evidence and the fertile material was incorporated into the collection of the Herbarium of the Instituto Nacional de Pesquisas da Amazônia (INPA) in Manaus, Brazil.

The criteria used to quantify epiphytic specimens

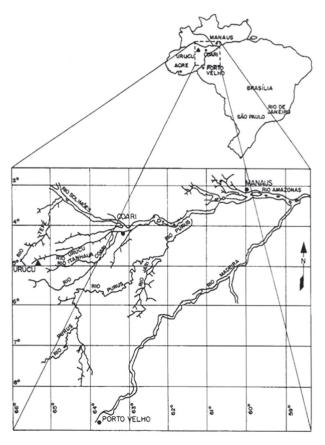


Figure 1. Location of the study area (Pedro de Moura Base of Geological Operations - Urucu River basin) in the municipality of Coari, central Amazônia, Brazil.

were the main stem (Araceae, Cyclanthaceae, Clusiaceae, Moraceae, etc.), the rosette or single reservoir (Bromeliaceae), or the set of stems/rhizomes/pseudobulbs (Orchidaceae), whether or not the specimens were genetically different. For species that occur in colonies (Gesneriaceae, Piperaceae), groupings were numbered that were distinctly separated from others on the host tree.

With regard to ecological categories, the epiphytes were classified into: holoepiphytes (or typical epiphytes), accidental or discretionary epiphytes and hemiepiphytes (primary or secondary) (Benzing 1990).

Species identification was performed through a specific bibliography, comparison with the collection of the INPA Herbarium and consultation with parataxonomists and experts. The classification of species adhered to the classification system proposed in Angiosperm Phylogeny Group (APG) III (Angiosperm Phylogeny Group 2009). For nomenclatural correction of taxa, the site of the Missouri Botanical Garden and The Plant List site were consulted.

We recorded the occurrence of epiphytes on the two main segments of their phorophytes (1 = trunk, 2 = canopy). The height for the record of the region of occupation of the epiphytes was generalized to the maximum height at which the specimen had occurred, measuring even the highest leaf sprouts on the phorophyte.

To analyze the structure of the epiphytic community, host trees of epiphytes and the plots were considered sampling units. We used the parameters proposed by Waechter (1998), those being Absolute Frequency (FAi) and Relative Frequency (RFi) for individual phorophytes, Absolute Frequency (FAj) and Relative Frequency (RFj) for specific phorophytes and the epiphytic Importance Value Index (IVe), obtained through the following formulas:

$$FAi = (Npi / Nfa) \times 100)$$
  

$$RFi = (Npi / \sum Npi) \times 100)$$
  

$$FAj = (Spi / Sfa) \times 100)$$
  

$$RFj = (Spi / \sum Spi) \times 100)$$
  

$$IVe = (RFi+RFj) / 2$$

where *Npi* is number of phorophytes occupied by the epiphytic species *i*; *Nfa* is the total number of phorophytes sampled; *Spi* is the number of phorophytic species occupied by the epiphytic species *i*; and *Sfa* is the total number of phorophytic species sampled.

The family importance value (FIV) of epiphytic species was calculated according to Mori *et al.* (1983), by the following formulas:

#### $FIV = \sum DRel, DIVRel \text{ and } FRel$

where DRel is the relative density (number of individuals in each family / total number of individuals × 100); DIVRel is the relative diversity (number of species in each family / total number species × 100); and FRel is the relative frequency (number of plots in which the family occurs /  $\Sigma$  frequency of all families  $\times$  100).

The distribution of the richness and abundance of epiphytic species on phorophytic species were estimated by calculations of ratios between epiphytes and phorophytes (Fontoura *et al.* 2009), and these ratios were considered high when  $\ge$  5.0. The calculations were performed using the following phytosociological estimators:

*Nepi/Nfor* = ratio of the abundance of epiphytes to the abundance of phorophytes

*Sepi/Nfor* = ratio of epiphyte richness to the abundance of phorophytes

where *Nepi* is the abundance of epiphytic on phorophytic species *i*; *Nfor* is the abundance of phorophytic species *i*; and *Sepi* is the richness of epiphytes on phorophytic species *i*.

The relative frequencies of species in phorophytic segments were calculated as follows:

Trunks (
$$RFfi = Npi / \sum Npi$$
)  
Canopies ( $RFci = Nci / \sum Nci$ )

where *RFfi* is the relative frequency of species on the trunk (%); *Npi* is the number of trunks with epiphytic species *i*; *RFci* is the relative frequency of species in the canopy (%); and *Nci* is the number of canopies with epiphytic species *i*.

Epiphytic diversity was assessed using the Shannon index (H'), the logarithmic calculation basis of which is  $\log_{e^{1}}$ , and uniformity was calculated using Pielou's evenness index (J') (Krebs 1999). The analyses were performed using PAST software (Hammer *et al.* 2001).

## **Results and discussion**

We recorded 3.528 epiphytic specimens distributed among 13 families, 48 genera and 164 species (Tab. 1). The monocot group, represented by four families, was the most diverse and contributed 113 species (68.9%), while eudicotyledons were represented by 49 species (29.8%) and magnoliids by 2 species (1.2%).

The richness recorded in this study can be considered high. The number of epiphytic species recorded exceeds those cited in some studies in locations such as the Venezuelan Amazon (Engwald *et al.* 2000; Nieder *et al.* 2000; Schmit-Neuerburg 2002) and the Colombian Amazon (Vasco 2002; Benavides *et al.* 2006; 2011). However, the epiphytic richness of the Urucu area was lower than that recorded in other forests in the extra-Brazilian Amazon (Baslev *et al.* 1998; Arévalo & Betáncur 2004; Kreft *et al.* 2004; Benavides *et al.* 2005), as well as studies in the Brazilian Amazon (Ribeiro *et al.* 1999). The different methods used to quantify epiphytic flora, such as the size variation in the sample areas, the inclusion or exclusion of some epiphytic taxa, or differences in the criteria used to define

Table 1. Estimates of the abundance of epiphytic species sampled in the terra firme forest in the Urucu River basin, central Amazônia, Brazil.
--

Family						
Epiphytic species	AD	Npi	Spi	RFi	RFj	IVe
Araceae						
Alloschemone inopinata Bogner & P.C. Boyce	20	15	12	0.75	0.77	0.76
Alloschemone occidentalis (Poepp.) Engl. & K. Krause	92	79	61	3.97	3.91	3.94
Anthurium bonplandii G.S. Bunting	52	46	36	2.31	2.31	2.31
Anthurium clavigerum Poepp.	1	1	1	0.05	0.06	0.06
Anthurium eminens Schott	44	41	35	2.06	2.24	2.15
Anthurium gracile Croat	17	14	14	0.70	0.90	0.80
Anthurium moonenii Croat	3	3	3	0.15	0.19	0.17
Anthurium trinervium Kunth.	1	1	1	0.05	0.06	0.06
Anthurium trisectum Sodino	2	1	1	0.05	0.06	0.06
Heteropsis croatii M.L. Soares & Mayo	1	1	1	0.05	0.06	0.06
Heteropsis flexuosa (Kunth) G.S. Bunting	36	34	32	1.71	2.05	1.88
Heteropsis macrophylla A.C. Sm.	1	1	1	0.05	0.06	0.06
Heteropsis oblongifolia Kunth	17	16	15	0.80	0.96	0.88
Heteropsis peruviana K. Krause	13	13	12	0.65	0.77	0.71
Heteropsis robusta (Bunting) M.L. Soares	2	2	2	0.10	0.13	0.11
Heteropsis spruceana Schott	1	1	1	0.05	0.06	0.06
Heteropsis steyermarkii G.S. Bunting	9	8	7	0.40	0.45	0.43
Heteropsis tenuispadix G.S. Bunting	13	13	13	0.65	0.83	0.74
Monstera adansonii var. klotzschiana (Schott) Madison	1	1	1	0.05	0.06	0.06
Monstera adansonii Schott	6	6	6	0.30	0.38	0.34
Monstera dubia (Kunth) Engl. & K. Krause	2	2	2	0.10	0.13	0.11
Monstera obliqua Miq.	6	4	4	0.20	0.26	0.23
Monstera spruceana (Schott) Engl.	2	2	1	0.10	0.06	0.08
Monstera sp. 1	1	1	1	0.05	0.06	0.06
Monstera sp. 2	1	1	1	0.05	0.06	0.06
Philodendron applanatum G.M. Barroso	8	7	7	0.35	0.45	0.40
Philodendron asplundii Croat & M.L. Soares	58	42	35	2.11	2.24	2.18
Philodendron barrosoanum Bunting	4	4	4	0.20	0.26	0.23
Philodendron billietiae Croat	2	2	2	0.10	0.13	0.11
Philodendron brevispathum Schott	1	1	1	0.05	0.06	0.06
Philodendron burle-marxii G.M.Barroso	6	6	6	0.30	0.38	0.34
Philodendron callosum K. Krause	3	3	3	0.15	0.19	0.17
Philodendron campii Croat.	20	18	18	0.90	1.15	1.03
Philodendron cataniapoense G.S. Bunting	2	2	2	0.10	0.13	0.11
Philodendron elaphoglossoides Schott	8	7	7	0.35	0.45	0.40
Philodendron fragrantissimum (Hook.) G.Don.	58	51	43	2.56	2.76	2.66
Philodendron heterophyllum Poeppig	8	7	5	0.35	0.32	0.34

Family	4.0	Nut	6 <b>:</b>	DE:	DE:	117-
Epiphytic species Philodendron hopkinsianum M. L. Soares & S. Mayo	AD 105	<b>Npi</b> 74	Spi	<b>RFi</b> 3.71	RFj 3.27	IVe 3.49
Philodendron hylaeae Bunting	33	32	51 25	1.61	1.60	1.60
Philodendron insigne Schott	14	13	11	0.65	0.71	0.68
Philodendron linnaei Kunth	794	291	173	14.61	11.09	12.85
Philodendron maximum K.Krause	794	5	5	0.25	0.32	0.29
Philodendron megalophyllum Schott	6	6	6	0.30	0.38	0.34
Philodendron ornatum Schott	1	1	1	0.05	0.06	0.06
Philodendron pedatum (W. J. Hooker) Kunth	10	10	10	0.50	0.64	0.57
Philodendron placidum Schott.	1	1	1	0.05	0.06	0.06
Philodendron platypodum Gleason	4	4	4	0.20	0.26	0.23
Philodendron pulchrum G.M. Barroso	14	9	9	0.45	0.58	0.51
Philodendron rudgeanum Schott	9	8	8	0.40	0.51	0.46
Philodendron solimoesense A. C. Smith	2	2	2	0.10	0.13	0.11
Philodendron sphalerum Schott	2	2	2	0.10	0.13	0.11
Philodendron surinamense (Miq.) Engl.	7	6	6	0.30	0.38	0.34
Philodendron tortum M.L. Soares & Mayo	50	40	38	2.01	2.44	2.22
Philodendron toshibai M.L.Soares & Mayo	71	59	43	2.96	2.76	2.86
Philodendron venezuelense G.S. Bunting	4	3	2	0.15	0.13	0.14
Philodendron wittianum Engler	65	51	41	2.56	2.63	2.59
Philodendron sp. 1	12	10	10	0.50	0.64	0.57
Philodendron sp. 2	2	2	2	0.10	0.13	0.11
Philodendron sp. 3	1	1	1	0.05	0.06	0.06
Philodendron sp. 4	18	17	15	0.85	0.96	0.91
Philodendron sp. 5	2	2	2	0.10	0.13	0.11
Philodendron sp. 6	20	14	14	0.70	0.90	0.80
Philodendron sp. 7	1	1	1	0.05	0.06	0.06
Philodendron sp. 8 (sub-gênero Pteromischum)	3	2	2	0.10	0.13	0.11
Rhodospatha oblongata Poepp.	10	10	10	0.50	0.64	0.57
Rhodospatha venosa Gleason	6	5	4	0.25	0.26	0.25
<i>Rhodospatha</i> sp.	2	1	1	0.05	0.06	0.06
Stenospermation multiovulatum (Engl.) N.E. Br.	3	2	2	0.10	0.13	0.11
Stenospermation spruceanum Schott	31	27	24	1.36	1.54	1.45
Syngonium podophyllum Schott	2	2	2	0.10	0.13	0.11
Bromeliaceae						
Aechmea bromeliifolia (Rudge) Baker	1	1	1	0.05	0.06	0.06
Aechmea contracta (Mart. ex Schult.f.)	15	14	13	0.70	0.83	0.77
Aechmea corymbosa (Mart. ex Schult. & Schult. f.) Mez	15	11	11	0.55	0.71	0.63
Aechmea mertensii (G. Mey.) Schult. & Schult. f.	5	5	5	0.25	0.32	0.29

Family Epiphytic species	AD	Npi	Spi	RFi	RFj	IVe
Aechmea sp. 1	1	1	1	0.05	0.06	0.06
Aechmea sp. 2	5	4	4	0.20	0.26	0.23
Aechmea sp. 3	1	1	1	0.05	0.06	0.06
Araeococus micranthus Brongn.	5	4	4	0.20	0.26	0.23
Araeococus parviflorus (Mart. ex Schult. f.) Lindm.	3	3	3	0.15	0.19	0.17
Billbergia venezuelana (Mez)	2	2	2	0.10	0.13	0.11
Billbergia sp. 1	2	2	2	0.10	0.13	0.11
Billbergia sp. 2	1	1	1	0.05	0.06	0.06
Guzmania lingulata (L.) Mez	1083	337	201	16.92	12.88	14.90
<i>Guzmania vittata</i> (Mart. ex Schult.f.) Mez	9	1	7	0.05	0.45	0.25
Neoregelia eleutheropetala (Ule) L.B.Sm. var. eleutheropetala	3	3	3	0.15	0.19	0.17
Vriesea splitgerberi (Mez) L.B.Sm & Pittendr.	1	1	1	0.05	0.06	0.06
Clusiaceae						
Clusia amazonica Planch. & Triana	4	4	4	0.20	0.26	0.23
Clusia insignis Mart.	2	2	2	0.10	0.13	0.11
Clusia panapanari (Aubl.) Choisy	3	3	3	0.15	0.19	0.17
Clusia penduliflora Engl.	38	35	29	1.76	1.86	1.81
Clusia renggerioides Planch. & Triana	2	2	2	0.10	0.13	0.11
Clusia scrobiculata Mart.	4	4	4	0.20	0.26	0.23
Clusia spathulaefolia Engl.	7	7	7	0.35	0.45	0.40
Clusia sp. 1	9	9	8	0.45	0.51	0.48
Clusia sp. 2	1	1	1	0.05	0.06	0.06
Clusia sp. 3	1	1	1	0.05	0.06	0.06
Clusia sp. 4	1	1	1	0.05	0.06	0.06
Clusia sp. 5	4	4	4	0.20	0.26	0.23
Clusia sp. 6	1	1	1	0.05	0.06	0.06
Oedematopus obovatus Spruce ex Planch.	4	4	4	0.20	0.26	0.23
Oedematopus octandrus (Poepp. & Endl.) Planch & Triana	4	4	4	0.20	0.26	0.23
Cyclanthaceae						
Asplundia vaupesiana Harl.	87	67	54	3.36	3.46	3.41
Asplundia xiphophylla Harling	41	30	25	1.51	1.60	1.55
Asplundia sp. 1	2	2	2	0.10	0.13	0.11
Asplundia sp. 2	1	1	1	0.05	0.06	0.06
Evodianthus funifer (Point) Lindm.	38	30	23	1.51	1.47	1.49
Ludovia lancifolia Brong	44	38	33	1.91	2.12	2.01
Thoracocarpus bissectus (Vell.) Harl.	1	1	1	0.05	0.06	0.06
Gesneriaceae						
Codonanthe calcarata (Miq.) Hanst.	12	8	7	0.40	0.45	0.43

Family						
Epiphytic species	AD	Npi	Spi	RFi	RFj	IVe
Codonanthe crassifolia (H. Focke) C.V. Morton	56	22	22	1.10	1.41	1.26
Codonanthe sp.	5	4	4	0.20	0.26	0.23
Codonanthopsis hubneri Mansf.	11	6	6	0.30	0.38	0.34
Codonanthopsis ulei Mansfeld	12	11	11	0.55	0.71	0.63
Codonanthopsis sp.	1	1	1	0.05	0.06	0.06
Gesneriaceae 1	1	1	1	0.05	0.06	0.06
Marcgraviaceae						
Norantea guianensis Aubl.	1	1	1	0.05	0.06	0.06
Melastomataceae						
Adelobotrys marginata Brade	1	1	1	0.05	0.06	0.06
Bellucia grossularioides (L.) Triana	2	2	2	0.10	0.13	0.11
Clidemia epibaterium DC.	13	11	10	0.55	0.64	0.60
Clidemia sp. 1	2	2	1	0.10	0.06	0.08
Clidemia sp. 2	5	3	2	0.15	0.13	0.14
Henriettella caudata Gleason	1	1	1	0.05	0.06	0.06
Leandra candelabrum (J.F.Macbr.) Wurdack	9	8	8	0.40	0.51	0.46
Loreya spruceana Benth. ex Triana	1	1	1	0.05	0.06	0.06
Miconia argyrophylla DC.	3	2	2	0.10	0.13	0.11
Miconia biglandulosa Gleason	3	2	2	0.10	0.13	0.11
Miconia duckei Gleason	1	1	1	0.05	0.06	0.06
<i>Miconia regelii</i> Cogn.	1	1	1	0.05	0.06	0.06
Miconia splendens (Sw.) Griseb.	3	1	1	0.05	0.06	0.06
Miconia sp. 1	1	1	1	0.05	0.06	0.06
Miconia sp. 2	3	1	1	0.05	0.06	0.06
Miconia sp. 3	1	1	1	0.05	0.06	0.06
Miconia sp. 4	1	1	1	0.05	0.06	0.06
Miconia sp. 5	1	1	1	0.05	0.06	0.06
Miconia sp. 6	1	1	1	0.05	0.06	0.06
Melastomataceae 1	1	1	1	0.05	0.06	0.06
Moraceae						
Ficus gomelleira Kunth & Bouché	2	2	2	0.10	0.13	0.11
Ficus krukovii Standl.	1	1	1	0.05	0.06	0.06
Ficus paraensis (Miq.) Miq.	1	1	1	0.05	0.06	0.06
Orchidaceae						
Acacallis fimbriata (Rchb.f.) Schltr.	5	5	5	0.25	0.32	0.29
Batemannia colleyi Lindl.	19	17	15	0.85	0.96	0.91
Catasetum cristatum Lindl.	3	2	2	0.10	0.13	0.11
Catasetum sp.	1	1	1	0.05	0.06	0.06

Family						
Epiphytic species	AD	Npi	Spi	RFi	RFj	IVe
Maxillaria amazonica Schltr.	6	5	5	0.25	0.32	0.29
Maxillaria parkeri Hook	2	2	2	0.10	0.13	0.11
<i>Maxillaria perparva</i> Garay & Dunsterv	6	3	3	0.15	0.19	0.17
Maxillaria tenuis Schweinf	1	1	1	0.05	0.06	0.06
Octomeria brevifolia Cogn.	4	3	3	0.15	0.19	0.17
Octomeria grandiflora Lindl.	1	1	1	0.05	0.06	0.06
Ornithidium parviflorum (Poepp. & Endl.) Rchb.f.	1	1	1	0.05	0.06	0.06
Paphinia grandiflora Barb. Rodr.	2	1	1	0.05	0.06	0.06
Polycycnis vittata (Lindl.) Rchb.f.	11	5	3	0.25	0.19	0.22
Polystachya estrellensis Rchb.f.	1	1	1	0.05	0.06	0.06
Rudolfiella aurantiaca (Lindl.) Hoehne	7	5	5	0.25	0.32	0.29
Sobralia fimbriata Poepp. & Endl.	1	1	1	0.05	0.06	0.06
Sobralia macrophylla Rchb. f.	2	2	2	0.10	0.13	0.11
Stanhopea grandiflora (Lodd.) Lindl.	1	1	1	0.05	0.06	0.06
Vanilla palmarum Lindl.	1	11	1	0.55	0.06	0.31
Piperaceae						
Piper dactylostigmum Yuncker	1	1	1	0.05	0.06	0.06
Piper paraense (Miq.) C.DC.	1	1	1	0.05	0.06	0.06
Rubiaceae						
Hillia ulei K.Krause	1	1	1	0.05	0.06	0.06
Solanaceae						
Markea camponoti Ducke	2	2	2	0.10	0.13	0.11
Markea ulei (Dammer) Cuatrec.	3	3	3	0.15	0.19	0.17
Urticaceae						
Coussapoa latifolia Aubl.	1	1	1	0.05	0.06	0.06
Undetermined	2	2	1	0.10	0.06	0.08
Total	3528	1992	1560	100	100	100

AD – absolute density; Npi – Number of phorophytic individuals occupied by epiphytic species i; Spi – number of phorophytic species occupied by epiphytic species i; RFi – relative frequency on phorophytic individuals; RFj – relative frequency of specific phorophytes; IVe – epiphytic importance value.

the epiphytic appearance may be related to the differences observed.

The families with highest species richness were Araceae, with 70 species (42.6%), followed by Melastomataceae, Orchidaceae, Bromeliaceae and Clusiaceae, which together contain 85.4% of all species sampled (Fig. 2). The most abundant families were Araceae, Bromeliaceae and Cyclanthaceae, which contained 90.7% of all specimens sampled (Tab. 2).

The most prominent families in the epiphytic community were Araceae and Bromeliaceae, which contributed 55.9% of the total familial importance (Tab. 2). Araceae stood out in the three phytosociological estimators, which demonstrates the capacity of the family to adapt to the conditions in the study area and denotes its importance to the phytophysiognomic formation of the forest. In a study in the Colombian Amazon, Arévalo and Betáncur (2004) also reported higher FIV for this family. However, the authors obtained a less expressive value (74.21). According Ibish *et al.* (1996), the high richness and abundance of Araceae is typical in lowland forests.

The relevance of Araceae to the epiphytic community recorded in the present study confirms the results obtained by other authors in different regions of the extra-Brazilian

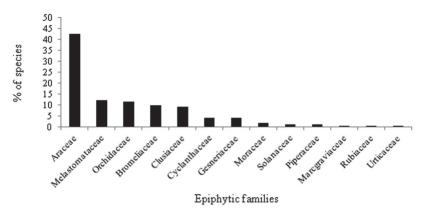


Figure 2. Overall percentage of the number of epiphytic species recorded per family in the terra firme forest of the Urucu River basin, central Amazônia, Brazil.

Table 2. Representativeness of epiphytic families registered in a terra firme forest in the Urucu River basin, central Amazônia, Brazil.

Family	Genera	Species	Individuals	DRel	DIVRel	FRel	
	n	n	n	(%)	(%)	(%)	- FIV
Araceae	8	70	1834	52.01	42.68	16.44	111.13
Bromeliaceae	6	16	1152	32.67	9.76	14.38	56.81
Cyclanthaceae	4	7	214	6.07	4.27	15.07	25.41
Orchidaceae	13	19	75	2.13	11.59	11.64	25.36
Clusiaceae	2	15	85	2.41	9.15	12.33	23.89
Melastomataceae	7	20	54	1.53	12.2	8.22	21.95
Gesneriaceae	2	7	98	2.78	4.27	13.7	20.75
Solanaceae	1	2	5	0.14	1.22	2.74	4.10
Moraceae	1	3	4	0.11	1.83	2.05	4.10
Piperaceae	1	2	2	0.06	1.22	1.37	2.65
Marcgraviaceae	1	1	1	0.03	0.61	0.68	1.32
Rubiaceae	1	1	1	0.03	0.61	0.68	1.32
Urticaceae	1	1	1	0.03	0.61	0.68	1.32
Undetermined	-	-	2	-	-	-	-
Total	48	164	3528	100	100	100	300

FIV - family importance value; DRel - relative density; DIVRel - relative diversity; FRel - relative frequency.

Amazon, where this family contributed the greatest diversity of species (Balslev *et al.* 1998; Rudas & Pietro 1998; Vasco 2002; Arévalo & Betancur 2004; Benavides *et al.* 2005; 2006; 2011), as well as a study in the Brazilian Amazon (Pos & Sleegers 2010). The high abundance of Araceae recorded in the present survey is also similar to results found in studies in the Venezuelan Amazon, where this family contributed 47% of specimens sampled (Nieder *et al.* 2000), which represented 43.3% of total abundance (Engwald *et al.* 2000) and in the Colombian Amazon, where Araceae contributed 58.8% of specimens and 76% of the epiphytic biomass of the sampled site (Benavides *et al.* 2006).

Araceae is reported as one of the most important families of neotropical epiphytic flora, considering that its wealth is concentrated in the tropics (Gentry & Dodson 1987b; Mayo et al. 1997). For Brazil, approximately 460 Araceae species are recognized in 35 genera (Coelho et al. 2010). On the other hand, in the Atlantic Forest region in southern and southeastern Brazil, Araceae occupies the sixth position among the most diverse families and on average represents only 4% of the richness in the 62 surveys of epiphytic flora analyzed by Kersten (2010). This family demonstrates incredibly high phenotypic plasticity and ability to grow under adverse conditions (Leimbeck & Balslev 2001; Soares & Jardim-Lima 2005; Coelho et al. 2009). Therefore, a variety of morphological and physiological adaptations used as survival strategies, as well as the ability to colonize different strata in the forest and propagate vegetatively may be some of the factors responsible for the high diversity of species recorded for this family in the present study.

Bromeliaceae showed the second greatest FIV and stood out for its high density, which confirms results found by Alzate *et al.* (2001) in a study in Colombia, where it was the most abundant family. The richness of Bromeliaceae in the study area was high compared to other studies of epiphytic flora in the South and Southeast of Brazil (Giongo & Waechter 2004; Alves *et al.* 2008; Buzzato *et al.* 2008; Kersten & Kuniyoshi 2009; Geraldino *et al.* 2010). However, higher values were cited in Brazil by Neto *et al.* (2009), Reis & Fontoura (2009), Fontoura & Santos (2010) and by Blum *et al.* (2011).

The richness of bromeliads was also higher than previously reported for the Brazilian Amazon in studies of terra firme forests (Ribeiro et al. 1999) and floodplain forests (Quaresma & Jardim 2012). On the other hand, the family was not even recorded in studies in a terra firme forest in the Brazilian state of Pará (Pos & Sleegers 2010), nor in a savanna in Humaitá, Brazil (Gottsberger & Morawetz 1993). The high occurence of Bromeliaceae in surveys of the epiphytic community is expected for the Atlantic forest, as this is one of the main centers of diversity of this family (Wanderley et al. 2007), where Bromeliaceae is often cited as the second most diverse (Kersten 2010). In the Brazilian Amazon, the bromeliads are found more frequently in floodplains (baixios), low whitesand forests (campinas), high whitesand forests (campinaranas) and seasonally blackwater-flooded Amazon forests (igapó) (Sousa & Wanderley 2007). Nonetheless, in the present study the family was well represented in number of species and individuals in all environments studied.

Melastomataceae, surprisingly, was the second most diverse family, although classified in sixth position with regard to FIV, as it was represented by only a few individual specimens. Despite the presence of common accidental epiphytes belonging to various families in the inventories of epiphytic flora, there are few studies that quantify and report the occurrence of species in this taxon (Barthlott et al. 2001; Arévalo & Betancur 2004; Kelly et al. 2004; Zotz & Schultz 2008), be those specimens behaving as epiphytes, hemiepiphytes, accidental epiphytes or facultative epiphytes. Furthermore, in many regions, it is uncommon for members of this family to present epiphytism. Nonetheless, the diversity of the family recorded in the present study is similar to results found by Benavides et al. (2005) in the Colombian Amazon, where the authors recorded 16 species and 418 individuals, classifying them as holoepiphytes or hemiepiphytes. However, in the present study specimens from Melastomataceae were classified as accidental or facultative epiphytes, as these occurrences can be dispersive accidents with successful germination, and thus, merely examples of colonization of a epiphytic habitat, as these plants are usually terrestrial (trees, shrubs and lianas).

Orchidaceae was recorded as the third most diverse fam-

ily and ranked in fourth position in terms of FIV, a result that contradicts expectations and contrasts with the standard of most of the epiphytic flora inventories in Neotropical regions, since it is often cited in the first position (Kreft et al. 2004; Kelly et al. 2004; Kuper et al. 2004; Kromer et al. 2005; Zotz & Schultz 2008). In the subtropical forests of Brazil, Orchidacae is also cited as the most diverse family (Alves et al. 2008; Neto et al. 2009; Kersten 2010; Blum et al. 2011). However, despite not having the highest species richness in the present study, Orchidacae showed the most generic diversity. This low species richness may be related to the fact that, in the Amazon, orchids are more common along river banks, in seasonally flooded whitewater forests (várzea), in the seasonally blackwater-flooded forests (igapó) and, mainly, in low whitesand forests (campinas) (Silva et al. 1995), whereas in terra firme forests the lowest number of Orchidaceae species occur.

The Cyclanthaceae species stood out in this study for their abundance and frequency. The family was ranked third with regard to FIV and was also reported in lowland forests in the Neotropics (Kreft *et al.* 2004) and in the Colombian Amazon, where it was the second most abundant (Benavides et al. 2006). The species with the highest density and widest distribution in the area was *Asplundia vaupesiana* Harling (87 ind.), a hemiepiphyte whose distribution is restricted to the state of Amazonas (Leal 2012).

The most diverse genera were *Philodendron, Clusia, Miconia* and *Heteropsis*, which together accounted for 43.9% of total species (Fig. 3). The most abundant genera were *Philodendron, Guzmania, Asplundia, Anthurium* and *Alloschemone*, which contained 81.3% of all epiphytes sampled.

*Philodendron* had the highest generic diversity and abundance in the present study, a result that is consistent with those obtained by Nieder *et al.* (2000) and Benavides *et al.* (2005; 2006; 2011). The representativeness of *Philodendron* is also cited in other Brazilian forest formations. In the survey by Neto *et al.* (2009), which included 24 studies carried out in the Brazilian Southeast, *Philodendron* was among the five most diverse genus. It is an exclusively Neotropical genus and approximately 500 species have been described (Mayo 1989). According to Sakuragui (2001), there are approximately 70 species in Brazil and the regions with the highest diversity are within the states of Rio de Janeiro, Espírito Santo and Amazonas.

The general pattern of distribution of epiphytic species in tropical forests is one of many individuals of a few species and a few individuals of many species (Richards 1996). According to Rudolph *et al.* (1998), Smith-Neuerburg (2002), Kuper *et al.* (2004) and Benavides *et al.* (2011), the epiphytic population is small and well distributed, since the majority of species has a low abundance and contributes less than 1% of individuals sampled. Often, more than 25% of species in a given area are represented by fewer than five individuals. This pattern was confirmed in the present study: although some species showed high abundance, 59.1% were repre-

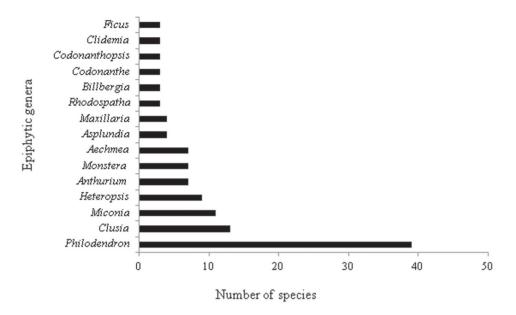


Figure 3. Number of species from the 15 most diverse epiphytic genera recorded in the terra firme forest of the Urucu basin, central Amazônia, Brazil.

sented by fewer than five individuals (97 species) and 32.9% were represented by only one individual (54 species).

Considering the 15 species presenting the greatest sociological importance according to the IVe calculation, 11 belong to Araceae (Tab 1.), which demonstrates their substantial contribution in the diversity of epiphytic flora in the region. The species that most stood out with regard to IVe, which together make up 27.7% of the total index, were *Guzmania lingulata* (L.) Mez. (Bromeliaceae) with 14.9% and *Philodendron linnaei* Kunth. (Araceae) with 12.8%. These figures show that the two species are well distributed in the area, possibly due to their efficiency in reproduction and dispersion as well as survival strategies specific to each. This indicates a high colonization capacity in the various environments, strata and species of phorophytes available in the forest.

The representativeness of *G. lingulata* was also observed with the bromeliads of Combu-Pará Island (Quaresma & Jardim 2012), where it was also the most abundant, representing 51.3% of specimens. In Brazil, its geographical distribution is restricted to the states of the North and Northeast (Forzza *et al.* 2012). The high abundance of *P. linnaei* corroborates the findings from a study by Arévalo & Betancur (2004), who reported it as the second most abundant species, and the study of Benavides *et al.* (2005), where it appears among the five highest densities.

The predominant ecological category in the study area was the hemiepiphytic growth habit. This was represented by 93 species belonging mainly to families Araceae, Cyclanthaceae and Clusiaceae, which make up 56.7% of all individuals recorded here. The holoepiphytes were represented by 50 species (30.5%), mainly occurring in families Orchidaceae, Bromeliaceae and Gesneriaceae. A similar result was reported by Benavides *et al.* (2006), where hemiepiphytes accounted for 52.4%. However, this result differs from the standard cited by most studies that address epiphytism both in the extra-Brazilian Amazon (Engwald *et al.* 2000; Nieder *et al.* 2000; Benavides *et al.* 2011) and in different forest types in Brazil (Kersten & Kuniyoshi 2009; Kersten *et al.* 2009b, Neto *et al.* 2009; Blum *et al.* 2011), where these authors reported the predominance of characteristic holoepiphytes. In addition to these growth habits, there also occurred accidental and facultative holoepiphytes. This habit represented 12.8% of total species and was recorded in the family Melastomataceae and in a species of Moraceae (*Ficus gomelleira* Kunth & C.D. Bouché).

The distribution of the epiphytic community occurred over 727 phorophytic individuals from 40 families, 123 genera and 324 species. The greatest diversity of species used as phorophytes was recorded in the families Fabaceae (14.8%), Sapotaceae (14.5%), Chrysobalanaceae (9.8%) and Lecythidaceae (8.0%), which comprised 47.2% of total species. Furthermore, these were the most abundant and contained 55.1% of the total phorophytic individuals recorded (Tab. 3).

The representativeness of these families as hosts is understandable, since these are the most diverse and abundant families according to various floristic surveys in the Amazon, although these studies do not associate them with the epiphytic community (Amaral *et al.* 2000; Duque *et al.* 2003; Oliveira *et al.* 2008; Silva *et al.* 2008). This result may indicate that epiphytes occurred more frequently on these phorophytes because these species possess a wide distribution, as well as high density in terra firme forests in the Amazon and, therefore, the majority of available species and individuals in this forest may be conducive to epiphytic colonization.

The most diverse phorophytic genera were *Pouteria* (Sapotaceae), *Licania* (Chrysobalanaceae) and *Eschweilera* (Lecythidaceae) with 27, 26 and 19 species, respectively. These genera were also the most abundant, albeit in reverse order (Tab. 3).

As expected, the most abundant phorophytic species in this study accumulated the highest absolute richness of epiphytes, among which stood out *Eschweilera wachenheimii* (Benoist) Sandwith (Lecythidaceae), registered 57 times as support, which hosted 38 species and 189 epiphytic individuals. A similar result was obtained by Hernández-Rosas (2001) when studying the occupation of phorophytes by epiphytes in Venezuela, where a species of the same genus was also the most used as a phorophyte. In this classification sequence, species that stood out were *Oenocarpus bataua* Mart. (Arecaceae) with 18 repetitions and host of 35 epiphytic species and *Heterostemon ellipticus* Mart. ex Benth. (Fabaceae), with 17 and 31 species, respectively.

Generally, the epiphytic species and individuals uniformly colonized host trees. Of the total phorophytic species sampled, 91.3% presented a ratio of richness of epiphytes to abundance of phorophytes  $\leq 5.0$  (296 species) and, also regarding the calculation of epiphytic and phorophytic abundance, 58.6% of phorophytes (190 species) presented a ratio  $\leq 5.0$ . This indicates that these phorophytes were used as substrates by a maximum of five species and by up to five epiphytic individuals. Furthermore, 22.2% of host species (72 species) were substrates for only one epiphytic species (ratio = 1.0). However, 8.6% of phorophytic species presented a ratio  $\geq$  5.0 (28 species) and represented the main concentration of epiphytic richness, namely: *Guarea convergens* T.D. Penn. (Meliaceae), *Vantanea parviflora* Lam. (Humiriaceae) and *Brosimum* sp. (Moraceae). Finally, 9.2% of phorophytic species (30 species) were abundantly colonized and showed epiphytic abundance ratios  $\geq$  10.0.

An individual of species *G. convergens* hosted the highest species richness (18 species) and abundance of epiphytes (73 ind.). However, higher values have been reported for the Neotropics (Kreft *et al.* 2004; Kromer *et al.* 2005; Zotz & Schultz 2008), the record being set by Schuettpelz & Trapnell (2006) in Costa Rica, who recorded 126 species occurring on a *Pseudolmedia mollis* Standl. (Moraceae).

The epiphytic concentration on some host species may be linked to certain specific individual characteristics not evaluated in this study (type of shell, architecture, inclination, etc.) and that may facilitate or hinder epiphytic establishment. More detailed studies on the influence of these variables on epiphytic colonization are necessary to better understand the relationship between epiphytes and their phorophytes.

Many studies conducted in the Neotropics mention that the canopy is the area of greatest epiphytic richness and abundance (Rudolph *et al.* 1998; Kelly *et al.* 2004; Schuettpelz & Trapnell 2006; Pos & Sleegers 2010). According to these authors, the high species richness in the canopy can be attributed to the greater diversity of substrates for attachment (bifurcations and different lighting conditions in the branches). However, the results obtained in the current study suggest greater epiphytic richness and abundance on

Family	Te	otals	Genera by	diversity	Genera by abundance		
ranny	n of species	n of individuals	Genus	n of species	Genus	n of individuals	
Fabaceae	48	85	Pouteria	27	Eschweilera	121	
Sapotaceae	47	99	Licania	26	Licania	73	
Chrysobalanaceae	32	86	Eschweilera	19	Pouteria	55	
Lecythidaceae	26	131	Iryanthera	13	Iryanthera	30	
Lauraceae	19	26	Micropholis	10	Micropholis	25	
Myristicaceae	17	40	Inga	9	Oenocarpus	19	
Moraceae	16	33	Protium	8	Brosimum	18	
Burseraceae	13	20	Ocotea	8	Heterostemon	17	
Annonaceae	8	15	Sloanea	7	Sclerolobium	14	
Myrtaceae	8	8	Sclerolobium	7	Protium	13	
Arecaceae	7	29	Swartzia	6	Ocotea	13	
Elaeocarpaceae	7	9	Brosimum	6	Chrysophyllum	13	
Malvaceae	7	13	Eugenia	6	Senefeldera	12	
Euphorbiaceae	6	31	Chrysophyllum	5	Swartzia	11	

Table 3. Representativeness of the main phorophytic families recorded in the terra firme forest in the Urucu River basin, central Amazônia, Brazil.

phorophytic trunks (148 species, 3.152 ind.) than in their canopies (85 species, 376 ind.). Furthermore, in the analysis of the relative frequency of the species in the two segments, 57.9% were recorded on trunks and 42.1% in the canopy.

Most epiphytic species proved to be specialists regarding occurrence in the two main phorophytic segments. Of the total species recorded, 59.1% (97 species) were unique to one of these segments, while 40.8% were generalists and colonized both segments (67 species). Most exclusive species are restricted to the trunk, representing 83.5% (81 species). Among these, the ones with the highest number of exclusive individuals in this segment were: Alloschemone occidentalis (Poepp.) Engl. & K. Krause (Araceae), Evodianthus funifer (Poit.) Lindm. (Cyclanthaceae), Alloschemone inopinata Bogner & P.C. Boyce (Araceae) and Philodendron sp.6 (Araceae). The species that had the highest frequency on trunks were Guzmania lingulata (L.) Mez. (Bromeliaceae) and Philodendron insigne (Araceae). Among the unique species of the canopy, the most abundant were Codonanthe sp. 1 (Gesneriaceae) and Clusia amazonica Planch. & Triana (Clusiaceae).

According to Benzing (1990), the epiphytic preference for certain regions of phorophyte is related to factors such as the search for moisture, light and substrate conditions. The preferential distribution of most epiphytes (95 species) on the trunks of their phorophytes, regardless of their growth habit, showed a possible preference of these species for the forest understory, where climatic conditions are stable and the humidity is higher when compared to the canopy at the upper ranges of height.

The floodplain environment proved most favorable to epiphytism, where 84.1% of species and 48.2% of individuals sampled were found. This was also the environment most colonized by those species for which only one individual was recorded in the study area (64.8%) and was the environment where there was the greatest occurrence of unique species (57 species). Water availability is a limiting factor for the establishment and survival of epiphytes (Padmawathe *et al.* 2004), and during periods of low rainfall the floodplains accumulate more moisture compared to plateaus and hillsides—a fact that may favor epiphytic colonization of these environments.

For the epiphytic community, the floristic diversity (H') was 3.2 and the evenness (J') was 0.64. The H' value can be considered moderate since it reached more than 50% of the maximum predicted variation (zero to 5.0) and was higher than those reported in some studies in Brazil (Waechter 1998; Kersten & Silva 2002; Reis & Fontoura 2009; Kersten & Kuniyoshi 2009; Kersten *et al.* 2009b; Quaresma & Jardim 2012), Colombia (Alzate *et al.* 2001) and Venezuela (Barthlott *et al.* 2001). However, some Brazilian studies have shown higher values (Giongo & Waechter 2004; Kersten *et al.* 2009a; Geraldino *et al.* 2010). In the Urucu River basin, the diversity analysis showed that the epiphytic community contributed significantly to

the abundance and floristic richness of the forest, which supports several authors who have cited epiphytes as an important component for floristic diversity in the Neotropics (Kelly *et al.* 1994; Clarke *et al.* 2001).

Many studies report that the factors that most influence epiphytic diversity are precipitation, the distribution of rainfall throughout the year (Gentry & Dodson 1987a,b; Benzing 1990) and elevation (Kuper *et al.* 2004; Kromer *et al.* 2005). Epiphytic richness reaches its maximum value in Neotropical montane forests at medium elevations (between 1000-1500 m) with average annual rainfall of 4000 mm and little seasonality, where the highest rates of endemism, biomass and epiphytic diversity are concentrated (Kreft *et al.* 2004).

In a study by Nieder et al. (2001), the authors state that the centers of diversity for vascular plants in the Neotropics are the Andes, the northwestern Amazon and the Atlantic Forest in Brazil, where epiphytes in abundance and diversity are concentrated. Nieder et al. (1999) point out that in the Amazon, epiphytic diversity is concentrated in the "Subandean belt", at elevations of 400-600 m. In a comparative study of 16 inventories of epiphytic flora in the Neotropics, Kreft et al. (2004) state that in the northern and central regions of the Amazon the largest percentage of epiphytic flora occurs at elevations of 0-500 m. These authors state that there are significant differences in epiphytic diversity between regions of the Amazon and that these differences are associated with average annual rainfall and its distribution throughout the year. The same authors also postulate that in the Amazon, the number of epiphytic species is strongly influenced by the moisture gradient (the diminished dry season) and by the higher elevation and soil fertility in the western Andes.

The Urucu river basin varies in elevation from 60 m to 70 m and has a very characteristic seasonality. Although the temperature range and annual variation in rainfall are small, the period of least rainfall (June to November) represents 33.9% of the total annual rainfall. The low elevation and the annual cycle of rainfall in this forest may be the factors responsible for the epiphytic richness recorded there. Araceae was the most diverse and abundant family, and the hemiepiphytic growth habit was dominant. This result confirms the expectation stated by Nieder et al. (1999), who claim that in the central Amazon, the greatest epiphytic richness of aroids occurs. According to Ibish et al. (1996), the peak richness of this family occurs at elevations of 0-500 m. Kreft et al. (2004) and Kromer et al. (2005) agree with this hypothesis and claim that, unlike other taxa, such as Orchidaceae, whose maximum richness is found between 1500-2000 m, the richness of Araceae decreases at elevations above 1000 m. As for the prevalence of the hemiepiphytic growth habit, this may be related to the fact that Araceae species benefit not only from sexual reproduction, but also vegetative propagation, which leads to greater success in the establishment and colonization of the species.

## Acknowledgements

This study received finacial support from the Instituto Nacional de Pesquisas da Amazônia (INPA, National Research Institute of Amazônia) and its Programa de Pós-Graduação-Botânica (PPG-Botânica, Graduate Program in Botany); the Brazilian Coordenação de Aperfeiçoamento de Pessoal de Nível Superior (CAPES, Office for the Advancement of Higher Education); the Plano Nacional de Ciência e Tecnologia do Setor Petróleo e Gás Natural (CTPetro, National Science and Technology Program for the Oil and Natural Gas Sectors); and the Financiadora de Estudos e Projetos (Finep, Financing Agency for Studies and Projects). CEZ received support from CNPq grant PROTAX 562309-2010/1 during the writing of this study. The authors would also like to thank Petrobras, the Base Operacional Geólogo Pedro de Moura (BOGPM, Pedro de Moura Base of Geological Operations) and the Segurança, Meio Ambiente e Saúde (SMS, Safety Environment and Health) for their assistance with field logistics.

# References

- Alves, R.J.V.; Kolbek, J.; Becker, J. 2008. Vascular epiphyte vegetation in rocky savannas of southeastern Brazil. Nordic Journal of Botany 26: 101-117.
- Alzate, F.; Cardona, F.; Callejas, R. 2001. Diversidad y composición de epífitas vasculares en Robledales de Antioquia (Colombia). Actualidades Biologicas 23: 25-31.
- Amaral, I.L.; Matos, F.D.A.; Lima, J. 2000. Composição florística e parâmetros estruturais de um hectare de floresta densa de terra firme no rio Uatumã, Amazônia, Brasil. Acta Amazonica 30: 377-392.
- APG (Angiosperm Phylogeny Group III), 2009. An update of the Angiosperm Phylogeny Group classification for the orders and families of flowering plants: APG III. Botanical Journal of Linnean Society 161: 105-121.
- Arévalo, R.; Betancur, J. 2004. Diversidad de epífitas vasculares em cuatro bosques del sector suroriental de la Serranía de Chiribiquete, Guayana Colombiana. **Caldasia 26**(2): 359-380.
- Bartholott, W.; Schimit-Neuerburg, V.; Nieder, J.; Engwald, S. 2001. Diversity and abundance of vascular epiphytes: a comparasion of secondary vegetation and primary montane rain forest in the Venezuelan Andes. Plant Ecology 152: 145-156.
- Balslev, H.; Valencia, R.; Paz Y Miño, G.; Christensen, H.; Nielsen, I. 1998. Species count of vascular plants in one hectare of humid lowland forest in Amazonian Ecuador. Pp. 585-594. In: Dallmeier, F.; Comiskey, J.A. (Eds), Forest Biodiversity in North, Central and the Caribbean. Unesco, Paris.
- Benavides, A.M.; Duque, A.J.M.; Duivenvoorden, J.F.; Vasco, G.A.; Callejas, R. 2005. A first quantitative census of vascular epiphytes in rain forests of Colombian Amazonia. Biodiversity and Conservation 14: 739-758.
- Benavides, A.M.; Vasco, A.; Duque, A.J.; Duivenvoorden, J.F. 2011. Association of vascular epiphytes with landscape units and phorophytes in humid lowland forests of Colombian Amazonia. Journal of Tropical Ecology 27: 223-237.
- Benavides, A.M.; Wolf, J.H.D.; Duivenvoorden, J.F. 2006. Recovery and succession of epiphytes in upper Amazonian fallows. Journal of Tropical Ecology 22: 705-717.
- Benzing, D.H. 1990. Vascular epiphytes. Cambridge: Cambridge University Press.
- Blum, C.T.; Roderjan, C.V.; Galvão, F. 2011. Composição florística e distribuição altitudinal de epífitas vasculares da Floresta Ombrófila Densa na Serra da Prata, Morretes, Paraná, Brasil. Biota Neotropica 11(4): 141-159.

- Burns, K.C.; Dawson, J. 2005. Patterns in the diversity and distribution of epiphytes and vines in a New Zealand forest. Austral Ecology 30: 883-891
- Buzatto, C.R.; Severo, B.M.A.; Waechter, J.L. 2008. Composição florística e distribuição ecológica de epífitos vasculares na floresta nacional de Passo Fundo, Rio Grande do Sul. **Iheringia**, Série Botânica **63**(2): 231-239.
- Clarke, H.D.; Funk, V.A.; Hollowell, T. 2001. Using check- lists and collection data to investigate plant diversity I: a comparative checklist of the plant diversity of the Iwokrama forest, Guyana. SIDA, Botanical Miscellany 21, Botanical Reserch Institute of Texas, Fort Worth.
- Coelho, M.A.; Soares M.; Sakuragui, C.; Mayo, S.; Andrade, I.M.; Temponi, L.G. 2010. Araceae. In: Lista de Espécies da Flora do Brasil. Jardim Botânico do Rio de Janeiro. Disponível em: http://www.floradobrasil. jbrj.gov.br/2010/FB000051 (Acesso em 05/09/2012).
- Coelho, M.A.N.; Waechter, J.L.; Mayo, S.J. 2009. Revisão taxonômica das espécies de *Anthurium* (Araceae) Seção *Urospadix* Subseção *Flavescentiviridia*. **Rodriguesia 60**(4): 799-864.
- Duque, A.; Cárdenas, D.; Rodríguez, N. 2003. Dominancia florística y variablidad estructural em bosques de tierra firme em El noroccidente de La Amazonía Colombiana. **Caldasia 25**(1) 2003: 139-152.
- Engwald, S.; Schmit-Neuerburg, V.; Barthlott, W. 2000. Epiphytes in rain forests of Venezuela - diversity and dynamics of a biocenosis. Pp. 425-434. In: **Results of worldwide ecological studies**. Proceedings of the first symposium by the AFW Foundation, Günter Heimbach, Hoheneim, Holland. (3- 9805730-2-8):
- Fontoura, T.; Rocca, M.A.; Schilling, A.C.; Reinert, F. 2009. Epífitas da floresta seca da Reserva Ecológica Estadual de Jacarepiá, sudeste do Brasil: Relações com a comunidade arbórea. Rodriguesia 60(1): 171-185.
- Fontoura, T.; Santos, F.A.M. 2010. Geographic distribution of epiphytic bromeliads of the Una region, Northeastern Brazil. Biota Neotropica 10(4): 127-132.
- Forzza, R.C.; Costa, A.; Siqueira Filho, J.A.; Martinelli, G.; Monteiro, R.F.; Santos-Silva, F.; Saraiva, D. P.; Paixão-Souza, B. 2012. Bromeliaceae. In: Lista de Espécies da Flora do Brasil. Jardim Botânico do Rio de Janeiro. Disponível em: http://www.floradobrasil.jbrj.gov.br/2012/ FB006093 (Acesso em 05/09/2012).
- Gentry, A.H.; Dodson, C.H. 1987a. Diversity and biogeography of neotropical vascular epiphytes. Annals of the Missouri Garden 74: 205-233.
- Gentry, A.H.; Dodson, C.H. 1987b. Contribution of nontrees species richness of a tropical rain forest. **Biotropica 19**: 149-156.
- Geraldino, H.C.L.; Caxambú, M.G.; Souza, D.C. 2010. Composição florística e estrutura da comunidade de epífitas vasculares em uma área de ecótono em Campo Mourão, PR, Brasil. Acta Botanica Brasilica 21(2): 469-482.
- Giongo, C.; Waechter, J.L. 2004. Composição florística e estrutura comunitária de epífitos vasculares em uma floresta de galeria na Depressão Central do Rio Grande do Sul. Revista Brasileira de Botânica 27(3): 563-572.
- Gonçalves, C.N.; Waechter, J.L. 2003. Aspectos florísticos e ecológicos de epífitos vasculares sobre figueiras isoladas no norte da planície costeira do Rio Grande do Sul. Acta Botanica Brasilica 17(1): 89-100.
- Gottsberger, G.; Marawetz, W. 1993. Development and distribution of the epiphytic flora in an Amazonian savanna in Brasil. Flora 188: 145-151.
- Hammer, Ø.; Harper, D.A.T.; Ryan, P.D. 2001. PAST: Paleontological Statistics Software Package for Education and Data Analysis. Palaeontologia Electronica 4(1): 9.
- Hernández- Rosas, J.I. 2001. Ocupación de los portadores por las epífitas vasculares em um bosque húmedo tropical del Alto Orinoco, Edo. Amazonas, Venezuela. Acta Científica Venezuelana 52(4): 292-303.
- Ibisch, P.L.; Boegner, A.; Nieder, J.; Barthlott, W. 1996. How diverse are neotropical epiphytes? An analysis on the "Catalogue of the flowering plants and gymnosperms of Peru". Ecotropica 2: 13-28.
- Kelly, D.L.; Tanner, E.V.J.; Niclughadha, E.M.; Kapos, V. 1994. Floristics and biogeografy of a rain Forest in the Venezuelan Andes. Journal of Biogeography 21: 421-440.
- Kelly, D.L.; O'donovan, G.; Feehan, J.; Murphy, S.; Drangeids, O.S.; Marcano-Berti, L. 2004. The epiphyte communities of a montane rain forest in the Andes of Venezuela: Patterns in the distribution of the flora. Journal of Tropical Ecology 20: 643-666.

- Kersten, R.A. 2010. Epífitas vasculares Histórico, participação taxonômica e aspectos relevantes, com ênfase na Mata Atlântica. Hoehnea 37(1): 9-38.
- Kersten, R.A.; Kuniyoshi, Y.S. 2009. Conservação das florestas na bacia do Alto Iguaçu, Paraná – Avaliação da comunidade de epífitas vasculares em diferentes estágios serais. Floresta 39(1): 51-66.
- Kersten, R.A.; Borgo, M.; Silva, S.M. 2009a. Diversity and distribution of vascular epiphytes in an insular Brazilian coastal forest. International Journal of Tropical Biology 57: 749-759.
- Kersten, R.A.; Kuniyoshi, Y.S.; Roderjan, C.V. 2009b. Comunidade epífita em duas formações florestais do Rio São Jerônimo, Bacia do Rio Iguaçu, municípios de Guarapuava e Pinhão, Paraná. Iheringia 64: 33-43.
- Kersten, R.A.; Silva, S.M. 2002. Florística e estrutura do componente epifítico vascular em uma floresta ombrófila mista aluvial do rio Barigui, Paraná, Brasil. Revista Brasileira de Botânica 25(3): 259-267.
- Krebs, C. J. 1999. Ecological Methodology. New York, Addison Wesley Longman.
- Kreft, H.; Koster, N.; Kuper, W.; Nieder, J.; Barthlott, W. 2004. Diversity and Biogeogrphy of vascular epiphytes in western Amazônia, Yasuni, Ecuador. Journal of Biogeography 31: 1463-1476.
- Kromer, T.; Kessler, M.; Gradstein, S.R.; Acebey, A. 2005. Diversity patterns of vascular epiphytes along an elevational gradient in the Andes. Journal of Biogeography 32: 1799-1809.
- Kuper, W.; Kreft, H.; Nieder, J.; Koster, N.; Barthlott, W. 2004. Large-scale diversity patterns of vascular epiphytes in Neotropical Montane Rain Forests. Journal of Biogeography 31: 1477-1487.
- Leal, E.S. 2012. Cyclanthaceae. In: Lista de Espécies da Flora do Brasil. Jardim Botânico do Rio de Janeiro. Disponível em: http://www.floradobrasil.jbrj.gov.br/2012/FB034854 (Acesso em 05/09/2012).
- Leimbeck, R.M.; Balslev, H. 2001. Species richness and abundance of epiphytic Araceae on adjacent floodplain and upland forest in Amazonian Ecuador. **Biodiversity and Conservation 10**: 1579-1593.
- Mayo, S.J. 1989. Observations of gynoecial structure in *Philodendron* (Araceae). **Bot. J. Linn. Soc. 100**: 139-172.
- Mayo, S.J.; Bogner, J.; Boyce, P.C. 1997. The Genera of Araceae. Royal Botanic Gardens, Kew.
- Medeiros, T.D.S.; Jardim, M.A.G. 2011. Distribuição vertical de orquídeas epífitas na Área de Proteção Ambiental (APA) Ilha do Combu, Belém, Pará, Brasil. **Revista Brasileira de Biociências 9**(1): 33-38.
- Missouri Botanical Garden. Disponível em: http://www.mobot.org/tropicos (Acesso em: 07/07/2012)
- Mori, S.A.; Boom, B.M.; Carvalino, A.M.; Santos, T.S. 1983. Ecological importance of Myrtaceae in an Eastern Brazilian wet Forest (notes). Biotropica 15(1): 68-70.
- Nadkarni, N.M. 1992. Biomass and nutrient dynamics of epiphytic literfall in a Neotropical Montane forest, Costa Rica. Biotropica 24: 24-30.
- Nadkarni, N.M. 2000. Colonization of stripped branch surfaces by epiphytes in a lower montane cloud forest, Monteverde, Costa Rica. Biotropica 32(2): 358-363.
- Neto, L.M.; Forzza, R.C.; Zappi, D. 2009. Angiosperm epiphytes as conservation indicators in Forest fragments: A case study from southeastern Minas Gerais, Brazil. Biodiversity and Conservation 18: 3785-3807.
- Nieder, J.; Engwald, S.; Barthlott, W. 1999. Patterns of neotropical epiphyte diversity. **Selbyana 1**(20): 66-75.
- Nieder, J.; Engwald, S.; Klawun, M.; Barthlott, W. 2000. Spatial distribution of vascular epiphytes (including hemiepiphytes) in a lowland amazonian rain forest (Surumoni crane plot) of southern Venezuela. Biotropica 32: 385-396.
- Nieder, J.; Prosperi, J.; Michaloud, G. 2001. Epiphytes and their contribution to canopy diversity. **Plant Ecology 153**: 51-63.
- Odum, H.T.; Pigeon, R.F. 1970. A tropical rain forest. Div. Tech. Info., U.S. Atomic Energy Comission, Washington, D.C.
- Oliveira, A.N.; Amaral, I.L.; Ramos, M.B.P.; Nobre, A.D.; Couto, L.B.; Sahdo, R.M. 2008. Composição e diversidade florístico-estrutural de um hectare de floresta densa de terra firme na Amazônia Central, Amazonas, Brasil. Acta Amazonica 38(4): 627-642.
- Padmawathe, R.; Qureshi, Q.; Rawat, G.S. 2004. Effects of selective logging on vascular epiphyte diversity in a moist lowland forest of Eastern Himalaya, India. Biological Conservation 119: 81-92.

- PETROBRAS. 1989. **Relatório de Impacto Ambiental RIMA**. Urucu, Amazonas.
- Pontes, T.A.; Alves, M. 2011. Padrões de distribuição geográfica das espécies de Araceae ocorrentes em fragmentos de floresta atlântica em Pernambuco, Brasil. Revista Brasileira de Biociências 9(4): 444-454.
- Pos, E.T.; Sleegers, A.D.M. 2010. Vertical distribution and ecology of vascular epiphytes in a lowland tropical rain forest of Brazil. Boletim Museu Paranaense Emílio Goeldi. Ciências Naturais 5(3): 335-344.
- Quaresma, A.C.; Jardim, M.A. 2012. Diversidade de bromeliáceas epífitas na Área de Proteção ambiental Ilha do Combu, Belem, Pará, Brasil. Acta Botanica Brasilica 26(2): 290-294.
- Reis, J.R.M.; Fontoura, T. 2009. Diversidade de bromélias epífitas na Reserva Particular do Patrimônio Natural Serra do Teimoso – Jussari, BA. Biota Neotropica 9(1): 73-79.
- Richards, P.W. 1996. The Tropical Rain Forest. 2 ed. Cambridge, Cambridge University Press.
- Ribeiro, J.E.L.S; Hopkins, M.J.G.; Vicentini, A.; Sothers, C.A.; Costa, M.A.S.; Brito, J.M.; Souza, M.A.D.; Martins, L.H.P.; Lohmann, L.G.; Assunção, P.A.C.L.; Pereira, E.C.; Silva, C.F.; Mesquita, M.R.; Procópio, L.C. 1999. Flora da Reserva Ducke: guia de identificação das plantas vasculares de uma floresta de terra firme na Amazônia Central. INPA, Manaus, AM.
- Ribeiro, J.B.M.; Rocha, E.J.P.; Ataíde, K.R.P.; Segundo, E.I.C.; Santos, D.M.; Rolim, P.A.M.; Ferreira, M.A.V.; Machado, F.S. 2008. Meio Físico. Pp. 37-44. In: Biodiversidade na Província petrolífera de Urucu. Rio de janeiro, PETROBRAS. CENPES.
- Rudas, L.A.; Prieto, C.A. 1998. Floristic analysis of the Amacayacu National Park in the Mocagua Island, Amazon (Colombia). Caldasia 20: 142-172.
- Rudolph, D.; Rauer, G.; Nieder, J.; Barthlott, W. 1998. Distributional patternes of epiphytes in the canopy and phorophyte caracteritics in a western Andean rain forest in Ecuador. **Selbyana 19**(1): 27-33.
- Sakuragui, C.M. 2001. Biogeografia de *Philodendron* seção *Calostigma* (Schott) Pfeiffer (Araceae) no Brasil. Acta Scientiarum 23(2): 561-569.
- Schmit-Neuerburg, V.M. 2002. Dynamics of vascular epiphyte vegetation in the Venezuelan lowland rain Forest of the Surumoni Crane Project. Dissertation, Botanical Institute of the University of Bonn, Bonn, Germany.
- Schuettpelz, E.; Trapnell, D.W.T. 2006. Exceptional epiphyte diversity on a single tree in Costa Rica. **Selbyana 27**: 65-71.
- Silva, K.E.; Matos, F.D.A.; Ferreira, M.M. 2008. Composição florística e fitossociologia de espécies arbóreas do Parque Fenológico da Embrapa Amazônia Ocidental. Acta Amazonica 38(2): 213-222.
- Silva, M.F.F.; Silva, J.B.F.; Rocha, A.E.S.; Oliveira, F.P.M., Gonçalves, L.S.B.; Silva, M.F.; Queiroz, O.H.A. 1995. Inventário da família Orchidaceae na Amazônia brasileira. Parte 1. Acta Botanica Brasilica 9: 163-175.
- Soares, M.L.C. 2008. Sistemática e ecologia de *Heteropsis* Kunth (Araceae Juss.) com destaque especial nas espécies ocorrentes na Reserva Florestal Adolpho Ducke. Tese de Doutorado INPA-UFAM, Manaus, AM.
- Soares, M.L.; Jardim-Lima, D. 2005. Amazonian Species of Araceae in the INPA Herbarium, Manaus – Amazonas, Brasil. Aroideana 28: 134-152.
- Sousa, G.M.; Wanderley, M.G.L. 2007. Aechmea rodriguesiana (L.B.Sm.) L.B.Sm. (Bromeliaceae) uma espécie endêmica da Amazônia brasileira. Acta Amazonica 37(4): 517-520.
- The Plant List: Disponível em: http://www.theplantlist.org (Acesso em 06/07/2012).
- Vasco, A. 2002. **Composición florística y distribuición de epífitas vasculares em el Parque Nacional Natural Chiribiquete, Amazonia Colombiana**. Tesis de pregado, Faculdad de Ciencias Exactas Y Naturales, Instituto de Biología, Univesidad de Antiquoia. Medellín.
- Vaz, A.M.S.F.; Lima, M.P.M.; Marquete, R. 1992. Técnicas e manejo de coleções botânicas. Pp. 55-76. In: IBGE. Manual Técnico da Vegetação Brasileira. Fundação Instituto Brasileiro de Geografia e Estatística, Departamento de Recursos Naturais e Estudos Ambientais Rio de Janeiro. (Série Manuais Técnicos em Geociências, n.1).

- Veloso, H.P. 1992. Sistema fitogeográfico. Pp 8-38. In: IBGE. Manual Técnico da Vegetação Brasileira. Fundação Instituto Brasileiro de Geografia e Estatística, Departamento de Recursos Naturais e Estudos Ambientais – Rio de Janeiro. (Série Manuais Técnicos em Geociências, n.1).
- Wanderley, M.G.L.; Martins, S.E. 2007. Bromeliaceae. Pp. 39-161 In: Wanderley, M.G.L.; Shepherd, G.J.; Melhem, T.S.; Giulietti, A.M. Flora

fanerogâmica do estado de São Paulo, Vol. 5. São Paulo, Instituto de Botânica.

- Waechter, J.L. 1998. Epifitismo vascular em uma floresta de restinga do Brasil subtropical. Ciência & Natura 20: 43-66.
- Zotz, G. & Schultz, S. 2008. The vascular epiphytes of a lowland forest in Panama- species composition and spatial structure. Plant Ecology 195: 131-141.

Online version: www.scielo.br/abb and http://www.botanica.org.br/acta/ojs